# W | A | M Active | ASX: WAA

# June 2024 Investment Update

Net Tangible Assets (NTA) per share	June 2024
NTA before tax	80.89c
NTA after tax and before tax on unrealised gains $\#$	88.19c
NTA after tax <sup>#</sup>	89.04c

Approved

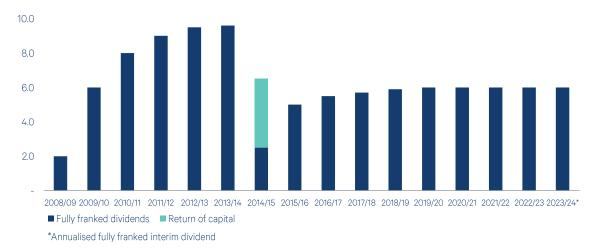
Zenith

Recommended

#Includes 9.89 cents per share of income tax losses available to the Company in future periods.

### Fully franked dividends since inception

Cents per share





<sup>°</sup>Grossed-up dividend yield is based on the annualised FY2024 fully franked interim dividend of 6.0 cents per share and 28 June 2024 share price of \$0.795 per share, includes the benefits of franking credits and is based on a tax rate of 30%. <sup>\*\*</sup>Investment portfolio performance is before expenses, fees and taxes to compare to the relevant index which is also before expenses, fees and taxes.





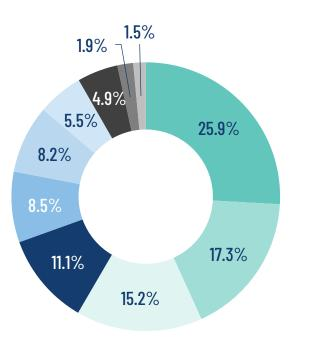
# WAM Active

### **ASX: WAA**

### Top 20 holdings (in alphabetical order)

Code	Company Name
360	Life360 Inc.
A2M	The a2 Milk Company
вот	Botanix Pharmaceuticals
CAR	CAR Group
EML	EML Payments
GQG	GQG Partners Inc.
HUB	HUB24
INA	Ingenia Communities Group
IRE	IRESS
KBC	Keybridge Capital
LNW	Light & Wonder Inc.
MGH	Maas Group Holdings
NWS	News Corporation
NXT	NEXTDC
PMV	Premier Investments
PNI	Pinnacle Investment Management Group
PWH	PWR Holdings
SMP	Smartpay Holdings
SVW	Seven Group Holdings
n/a	Xpansiv

### **Diversified investment portfolio by sector**



Financials: 25.9%
Consumer discretionary: 15.2%
Health care: 8.5%
Real estate: 5.5%
Materials: 1.9%

Information technology: 17.3%
Industrials: 11.1%
Consumer staples: 8.2%
Communication services: 4.9%
■ Cash: 1.5%

## <u>Subscribe to our latest</u> news and insights



## 上 Interim Result 🛛 上 Interim Financial Report

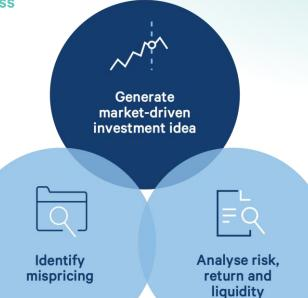
### Listed on the ASX in 2008

WAM Active provides investors with exposure to an active trading style with the aim of achieving a sound return with a low correlation to traditional markets. WAM Active's investment objectives are to deliver a regular income stream via fully franked dividends, provide a positive return with low volatility, after fees, over most periods of time, and to preserve capital.

### **Our proven investment process**

#### Market Driven Process

Takes advantage of short-term mispricing opportunities in the Australian equity market.





**About the Investment Manager** 

Wilson Asset Management has a track record of making a difference for shareholders and the community for over 25 years.

As the investment manager for eight leading listed investment companies (LICs), Wilson Asset Management has a diversified offering of Australian and global listed equities and alternative assets.

Wilson Asset Management created and is the lead supporter of the first LICs to deliver both investment and social returns: Future Generation Australia (ASX: FGX) and Future Generation Global (ASX: FGG).

#### >\$5bn 130,000 >200 YEARS For more information visit www.wilsonassetmanagement.com.au in funds retail and combined or contact: under wholesale investment investors experience management **Geoff Wilson AO Kate Thorley Chairman & Chief Chief Executive** WAM Leaders W A M Capital Officer **Investment Officer** X (Twitter) 0405 115 644 @GeoffWilsonWAM W A M Global W A Microcap (02) 9247 6755 **Jesse Hamilton** Samantha Philp W A M Alternative Assets W A M Strategic Value **Chief Financial** Officer WAM Research WAM Active 0401944807 0410 696 730

#### **Zenith Disclaimer**

The Zenith Investment Partners (ABN 27 103 132 672, AFS Licence 226872) ("Zenith") rating (ASX: WAA assigned June 2023) referred to in this piece is limited to "General Advice" (s766B Corporations Act 2001) for Wholesale clients only. This advice has been prepared without taking into account the objectives, financial situation or needs of any individual, including target markets of financial products, where applicable, and is subject to change at any time without prior notice. It is not a specific recommendation to purchase, sell or hold the relevant product(s). Investors should seek independent financial advice before making an investment decision and should consider the appropriateness of this advice in light of their own objectives, financial situation and needs. Investors should obtain a copy of and consider the PDS or offer document before making any decision and refer to the full Zenith Product Assessment available on the Zenith website. Past performance is not an indication of future performance. Zenith usually charges the product issuer, fund manager or related party to conduct Product Assessments. Full details regarding Zenith's methodology, ratings definitions and regulatory compliance are available on our Product Assessments and at Eund Research Regulatory Guidelines.

#### Independent Investment Research (IIR) Disclaimer

The rating ascribed by IIR is provided under the Annual LIC Research Participation Scheme whereby the LIC Manager provides information and IIR rating is monitored on a monthly basis to ensure its currency The manager is a participant and as such this rating is current. Please note an ascribed rating does not constitute advice in any form. We recommend to any reader that no investment decisions are made on this fund without seeking advice from your Wealth Manager.



Subscribe to our latest

news and insights

Head of Corporate Affairs & Marketing